## SOUTH DAKOTA BLACK HILLS COLD STREAM SURVEY

Crow Creek (Trib. of Redwater), Lawrence County 09-0037-00 2019

Table 1. Population and Biomass Estimates for Crow Creek (Trib. of Redwater)

Site Number: 25

Site Midpoint (Latitude, Longitude): 44.56403568, -104.00754495

Survey Completed by: South Dakota Game, Fish and Parks

Stream Classification: BR2, RB0

**Date Sampled:** 08/14/2019

Conductivity (umhos/cm):

pH:

0 7.0

Site Length (m): 100

Mean Width (m): 9.0 Number of Pass: 3

Water Temperature (C):

0.0

Voltage: 175

Species	Size Class	Total Number Captured	Est. # in site	Upper 95% CI	Lower 95% CI	# per Hectacre	Kg per Hectacre	# per Km	# per Acre	lb. per Acre	# per Mile	Mean Length (mm)	Mean Weight (grams)
Brown Trout	<200mm	29	29	30	29	322	4	290	131	3.85	467	107.5	13.4
Brown Trout	>=200mm	9	9	10	9	100	16	90	41	14.03	145	242.6	157.1
Brown Trout	All	38	38	39	38	422	20	380	171	17.88	611	139.5	47.4
Longnose Sucker	All	1	1	5	1	11	9	10	5	7.91	16	445.0	797.0
Rainbow Trout	<200mm	1	1	1	1	11	1	10	5	0.50	16	170.0	50.0
Rainbow Trout	All	1	1	1	1	11	1	10	5	0.50	16	170.0	50.0
White Sucker	All	2	1	2	2	11	6	10	5	4.95	16	356.0	499.0

Site Number: 31

Site Midpoint (Latitude, Longitude): 44.56201742, -104.00884914

Survey Completed by: South Dakota Game, Fish and Parks

Stream Classification: BR2, RB2

**Date Sampled:** 08/14/2019

(umhos/cm):

Conductivity

Site Length (m): 100 Mean Width (m): 7.0

pH:

7.0 0.0

0

Number of Pass: 3

Water Temperature (C):

Voltage: 175

Species	Size Class	Total Number Captured	Est. # in site	Upper 95% CI	Lower 95% CI	# per Hectacre	Kg per Hectacre	# per Km	# per Acre	lb. per Acre	# per Mile	Mean Length (mm)	Mean Weight (grams)	
Brown Trout	<200mm	14	 14	16	14	200	4	140	81	3.98	225	120.8	22.3	

Brown Trout	>=200mm	24	25	29	24	357	103	250	145	91.53	402	301.5	287.0
Brown Trout	All	38	41	48	38	586	111	410	237	99.10	660	234.9	189.5
Longnose Sucker	All	1	1	5	1	14	14	10	6	12.92	16	485.0	1013.0
Rainbow Trout	>=200mm	4	4	5	4	57	54	40	23	48.04	64	440.8	941.5
Rainbow Trout	All	4	4	5	4	57	54	40	23	48.04	64	440.8	941.5
White Sucker	All	23	23	25	23	329	164	230	133	146.05	370	354.4	497.8

Stream sites are classified based on the estimates of adult trout over eight inches that exist within the site. Estimates are derived from 3-pass backpack electrofishing surveys at 100-meter sites within streams. While all fish in the site are collected and measured, only trout species are used for classifications. Sites are numbered in accordance for the distance (m) from the stream confluence of a higher order stream/river.

Based on number of trout in excess of eight inches					
Class BR1 Number of wild Brown Trout exceeds 150 per acre					
Class BR2	Number of wild Brook Trout ranges from 25 to 150 per acre				
Class BR3	Number of wild Brown Trout is less than 25 per acre				
Class BK1	Number of wild Brook Trout exceeds 150 per acre				
Class BK2	Number of wild Brook Trout ranges from 25 to 150 per acre				
Class BK3	Number of wild BrookTrout is less than 25 per acre				
Class RB1	Number of wild Rainbow Trout exceeds 25 per acre				
Class RB2	Number of wild Rainbow Trout is less than 25 per acre				

Table 2. Species composition and population estimates on Crow Creek (Trib. of Redwater), 2009-2019

## Site 25

Species/Size	Date	Pop Est.	(95% C.I.)	Stream Classification
Brown Trout <200mm	Aug 14, 2019	29	29-30	
Brown Trout >=200mm	Aug 14, 2019	9	9-10	BR2
Longnose Sucker	Aug 14, 2019	1	1-5	
Rainbow Trout <200mm	Aug 14, 2019	1	1-1	
White Sucker	Aug 14, 2019	1	2-2	

## Site 31

Species/Size	Date	Pop Est.	(95% C.I.)	Stream Classification
Brown Trout <200mm	Jul 09, 2015	16	16-16	

Brown Trout <200mm	May 26, 2016	31	31-31	
	May 25, 2017	49	45-57	
	Aug 14, 2019	14	14-16	
Brown Trout >=200mm	Jul 09, 2015	29	29-29	BR1
	May 26, 2016	22	22-23	BR2
	May 25, 2017	135	131-141	BR1
	Aug 14, 2019	25	24-29	BR2
Longnose Sucker	Jul 09, 2015	4	4-4	
	May 26, 2016	10	10-11	
	May 25, 2017	11	11-11	
	Aug 14, 2019	1	1-5	
Rainbow Trout <200mm	May 25, 2017	1	1-1	
Rainbow Trout >=200mm	May 25, 2017	18	18-18	RB1
	Aug 14, 2019	4	4-5	RB2
White Sucker	Jul 09, 2015	9	9-9	
	May 26, 2016	4	4-4	

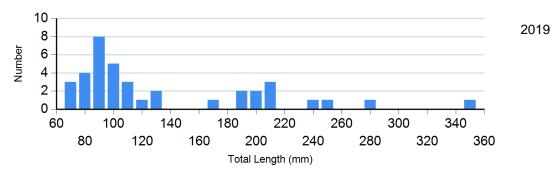
White Sucker	May 25, 2017	10	10-10
	Aug 14, 2019	23	23-25

## **Length Frequency Distribution**

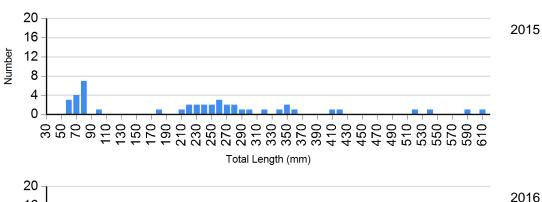
Length frequency histogram of species sampled by year.

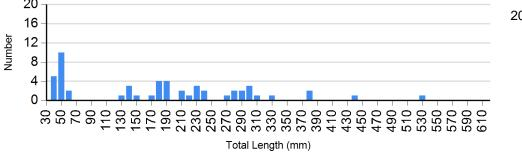
**Site:** 25

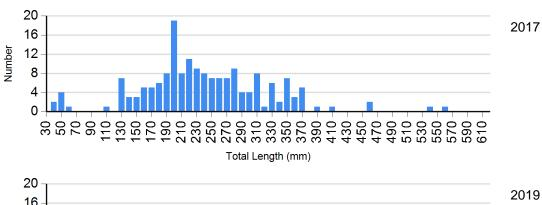
Species: Brown Trout

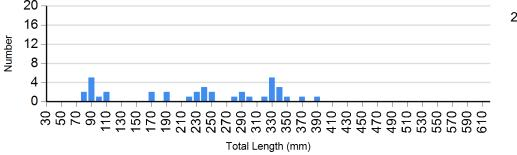


Site: 31 Species: Brown Trout

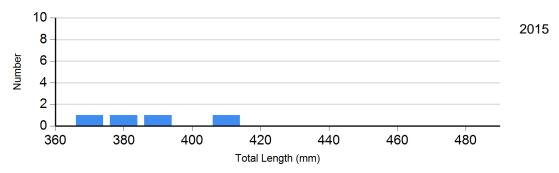


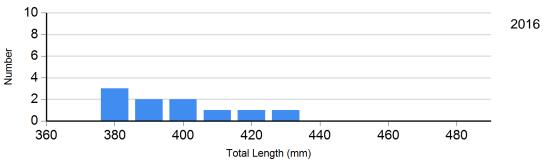


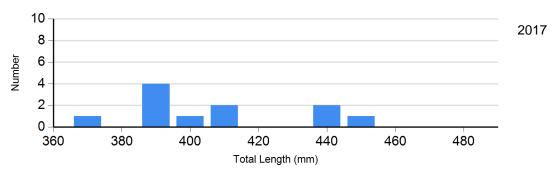




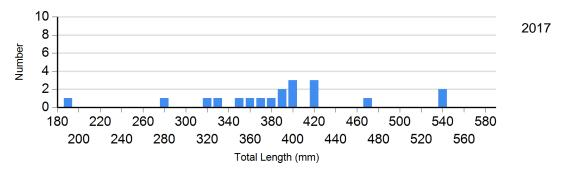
Site: 31 Species: Longnose Sucker

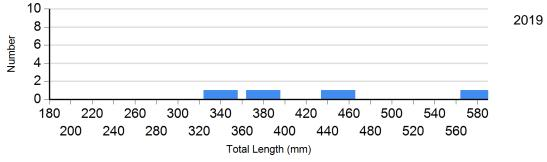






Site: 31 Species: Rainbow Trout





**Site:** 31

Species: White Sucker

